## LEAVING YOUR DRIVEWAY

## Average Difficulty Score

Botley Road residents are the most concerned about safely leaving their own driveways as a result of traffic speed and volume 5.00 4.50 \*\*\*\*\* 777777 4.00  $4 \ 74$ 4.20 11111 3.50 3.75 3.00 2.50 177777 2.442.00 1.50 1.00


# SWANWICK LANEBOTLEY ROAD SBOTLEY ROAD NBURRIDGE ROADOF SLOF SLOF SL

#### Other effects of traffic

Concern about those vehicles that speed excessively is confirmed to be reasonable by the Speedwatch surveys.

1 in 20 vehicles drive significantly above the 30 mph limit.

Speeding vehicles Volume of traffic **Noise Levels** HGV's Speed & no. Vibration from HGVs Narrow pavements **Inconsiderate** Parking Polution



#### **Road Junction Assessment**

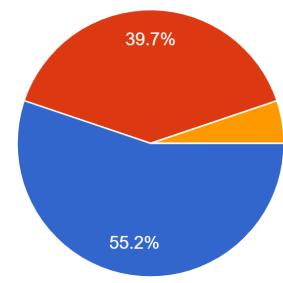
Green Lane and Burridge Road are considered hazardous by a majority of users.

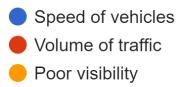
Yew Tree Drive Village Hall / Car Park Hazardous Swanwick Lane OK Sopwith Way Easy Scout Hut / Sports ground Rookery Avenue Green Lane Glen Road Danube Drive Calabrese Caigers Green Burridge Road Ashley Close 70 80 90 100 20 30 40 50 60 10

# JOINING MAIN ROADS

If you answered 4 or 5, what factor most affects this?

58 responses





Again the speed of vehicles is the main reason for concern at the junctions that have poor visibility.

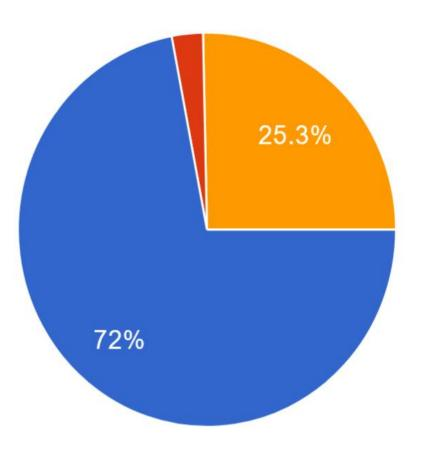
#### SPEEDWATCH REPORT

- Approximately 1 in 20 small vehicles are speeding above 35mph.
- Some have been recorded at twice the speed limit but the average for speeding vehicles is around 45 mph.
- Swanwick Lane (that has traffic calming measures) and Botley Road have similar numbers of speeding vehicles.
- HGVs are not separately recorded but Stuart Kimber advises that they rarely speed and tend to slow the traffic.



3. How often do you cycle in Botley Road or Swanwick Lane.

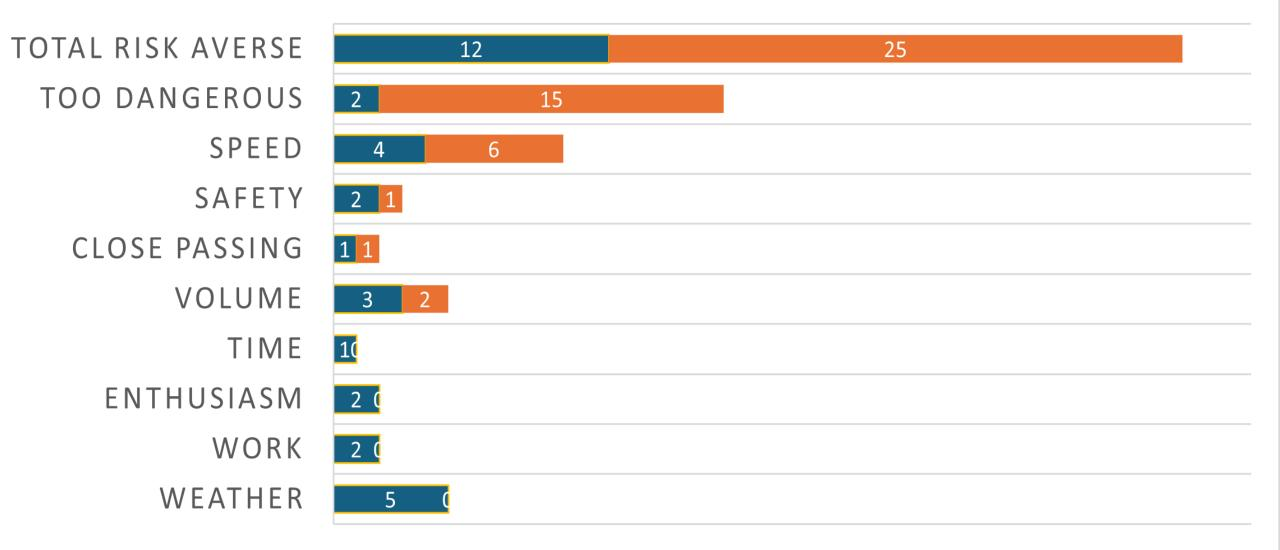
75 responses



I don't cycle.
Every day
A few times a month

#### **REASONS FOR NOT CYCLING**

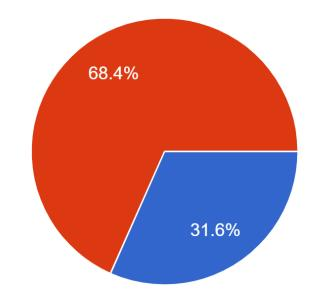
Still cycle No longer cycle



## ACCIDENTS

5. Have you seen any road accidents in the area?

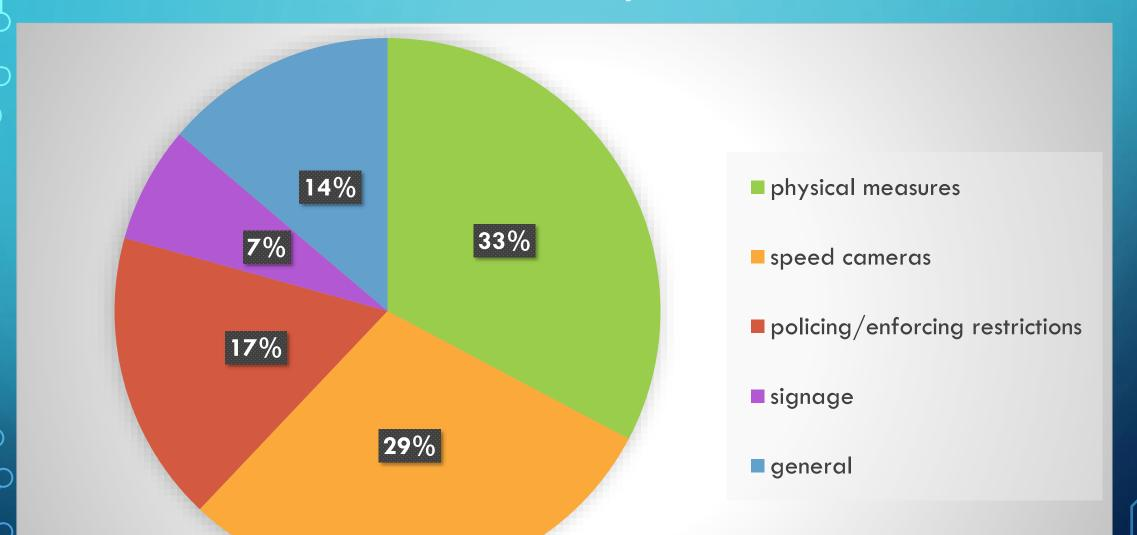
79 responses





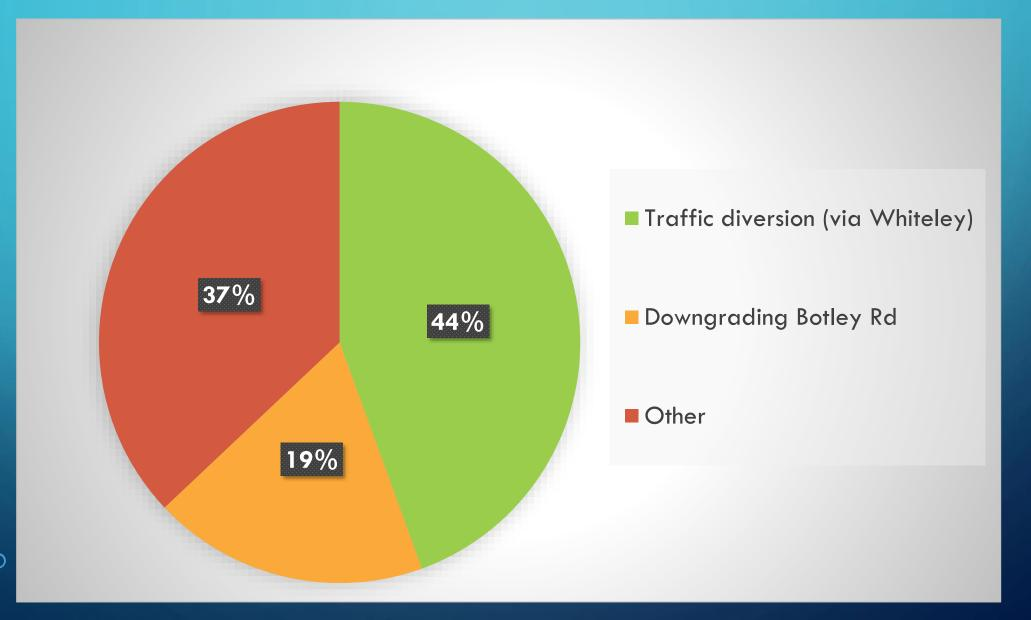
23 People reported seeing accidents. Only 2 were reported to the police as causing injury.

#### How to reduce speed



Physical measures such as priority signs and speed bumps cannot be placed on main roads. Speed cameras are reserved for sites with a bad accident record due to the cost involved.

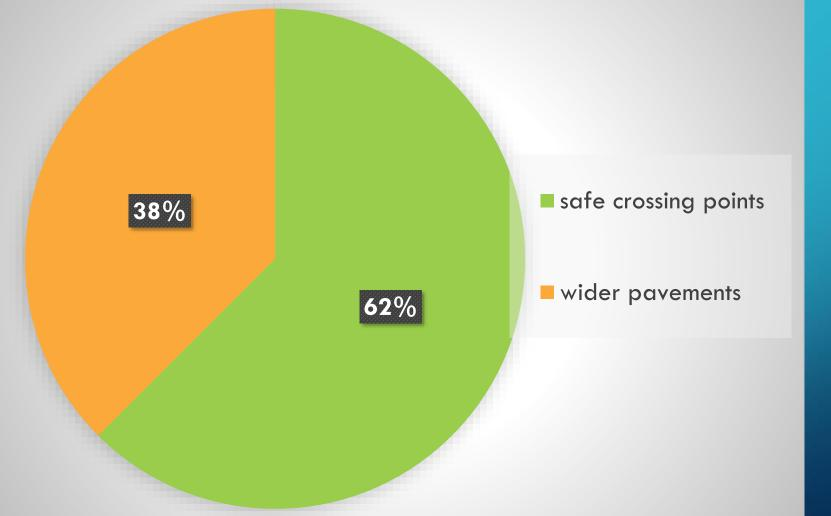
## **REDUCE TRAFFIC VOLUME**





- Dedicated cycling paths
- Link to existing paths (e.g. Whiteley)
- Maintain roads better (fix drains and potholes)

#### WHAT WOULD MAKE WALKING SAFER?



Traffic islands Traffic crossing Pedestrian refuges Traffic lights

Widen pavements Maintain hedges better Screening from traffic Pedestrianise Botley Rd

